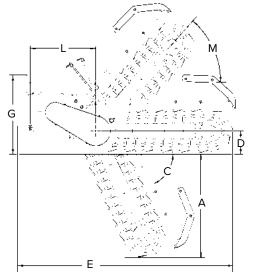


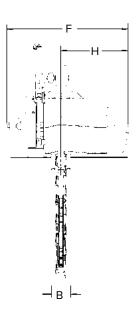
Bradco® 330 Trencher requires rear hydraulics to run machine. Comes with light/medium duty boom and crumber with replaceable wear strips. Easy installation and operation.

- Category 1ASAE S217.12 standard, 3-point mount for 15-30 PTO HP hydrostatic tractors
- 14" discharge auger
- 30" & 36" digging depth available to fit most applications
- 38,000 lb 1.654" anti-back flex-chain for tooth pattern versatility to support many soil types and conditions
- Compatible with model 615 chains
- ASAE S278.6 standard quick attach compatible
- Support stand is a standard feature

SPECIFICATIONS		
TRANSPORT		
A. Trench Depth with Auger at 65° Digging Angle	30"	36"
B. Chain Width	3.0"	3.0"
	4.5"	4.5"
	6.0"	6.0"
	8.0"	8.0"
C. Recommended Trenching Angle	65°	65°
D. Headshaft Height (Auger Touching Ground)	8.5"	8.5"
E. Overall Length	73"	79"
F. Overall Width	38"	38"
G. Overall Height	29"	29"
H. Spoil Discharge Reach	21"	21"
L. Length from 3-Point to Headshaft (center of gravity)	24"	24"
M. Transport Angle	48°	48°
Weight with 6" x 36" chain, boom & crumber	650 lbs	
HYDRAULIC SYSTEM		
Operating Hydraulic System	2000 to 25000 PSI	
Rear PTO RPM Rating	540 RPM	
Rear PTO HP Rating	15 to 30 HP	



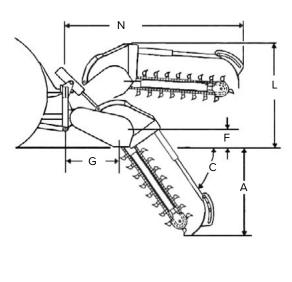


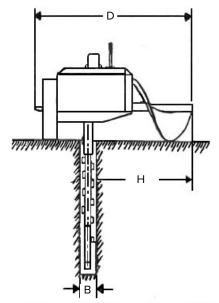




Bradco® 612 Trencher uses a Category I, 3-point mount for 20-45 PTO HP hydrostatic tractors.

- PTO shaft-drive with heavy duty slip clutch for overload protection
- Gearbox drive with chain reduction to the headshaft giving productive digging chain speed
- 24" discharge auger, places dirt well away from the trench
- Several tooth options available
  - CUP
  - SHARK
  - ROCK & FROST
- 50,000 lb 2" anti-back flex-chain
- 1 year limited warranty





SPECIFICATIONS			
3-POINT MOUNTING			
A. Trench Depth	30", 36", 48", 60"		
B. Trench Width	6", 8", 10", 12"		
C. Trenching Angle	65°		
D. Auger Diameter	24"		
E. Width	43"		
F. Headshaft Height (auger at grade)	12"		
G. 3-point Length to Headshaft	24"		
H. Spoil Discharge Reach	29"		
L. Transport Height	varies		
M. Center of Trencher to End of Auger	27"		
N. Trencher Length with 4' boom	96"		
MAXIMUM TRENCHING DEPTHS BASED ON TRENCH WIDTH			
6" wide	60" deep		
8" wide	48" deep		
10" wide	36" deep		
12" wide	30" deep		
Digging Chain Specifications			
Double standard, anti-backflex	50,000 lbs		
Standard chain pitch	2"		

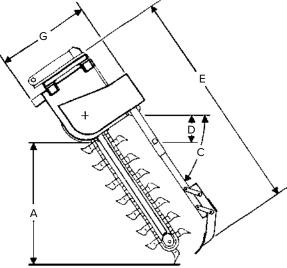
<sup>\*</sup>Requires hydraulic power outlets at rear of tractor or valve kit required

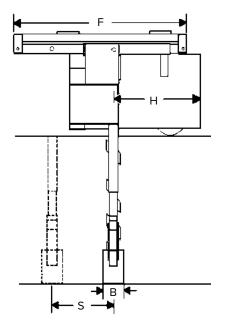
Bradco® 625 Trenchers feature fixed length booms with spring-loaded, self adjusting idler with full rock guards.


- 30", 36, 42" & 48" digging depth available to fit most applications
- Heavy-duty boom & crumber with replaceable wear strips
- Allows tight fit with single side spoil augering
- Replaces dedicated machines at a fraction of the cost
- Several tooth options available
  - CUP
  - SHARK
  - ROCK & FROST
- 50,000 lb 2" anti-back flex-chain for tooth pattern versatility to support many soil types and conditions
- Two position manual side shift mounting with optional infinite position using hydraulic side shift cylinder assembly
- 1 year limited warranty

SPECIFICATIONS				
BOOM SIZE	30"	36"	42"	48"
A. Trench Depth with Auger at 65° Digging Angle	30"	36"	42"	48"
B. Chain Widths	6", 8", 10", 12"	6", 8", 10"	6', 8", 10"	6", 8"
C. Recommended Trenching Angle	65°	65°	65°	65°
D. Headshaft Height (Auger Touching Ground)	8"	8"	8"	8"
E. Overall Length	66"	73"	79"	86"
F. Overall Width	53"	53"	53"	53"
G. Overall Height	32"	32"	32"	32"
H. Spoil Discharge Reach	18"	18"	18"	18"
S. Side Shift, Right of Center	17"	17"	17"	17"
HYDRAULIC SYSTEM				
GPM Requirements	Min 14 / Max 22			
Operating Pressure	2000 to 3000 PSI			



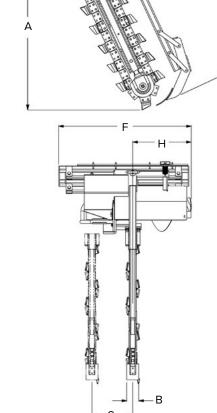






Bradco® 640 Trencher features 5 motor options to match the flow of many skid-steer loaders. It has a two position manual side shaft mounting.

- 30", 36, 42" & 48" digging depth available to fit most applications
  \*60" high flow only
- Two-position side-shift
- Fixed length booms available featuring spring-loaded, self adjusting idler with full rock guards
- Heavy-duty boom & crumber
- Allows tight fit with single side spoil augering
- Replaces dedicated machines at a fraction of the cost
- Several tooth options available
  - CUP
  - SHARK
  - ROCK & FROST
- 50,000 lb 2" anti-back flex-chain for tooth pattern versatility to support many soil types and conditions
- Two position manual side shift mounting with optional infinite position using hydraulic side shift cylinder assembly
- 1 year limited warranty



SPECIFICATIONS					
BOOM SIZE	30"	36"	42"	48"	60"
A. Trench Depth with Auger at 65° Digging Angle	30"	36"	42"	48"	60"
B. Chain Widths	6", 8", 10", 12"	6", 8", 10", 12"	6', 8", 10"	6", 8"	6"
C. Recommended Trenching Angle	65°	65°	65°	65°	65°
D. Headshaft Height (Auger Touching Ground)	8"	8"	8"	8"	8"
E. Overall Length	66"	73"	79"	86"	94"
F. Overall Width	53"	53"	53"	53"	55"
G. Overall Height	32"	32"	32"	32"	57"
H. Spoil Discharge Reach	18"	18"	18"	18"	24"
S. Side Shift, Right of Center	17"	17"	17"	17"	17"
HYDRAULIC SYSTEM					
GPM Requirements (standard flow)		14	to 24		
GPM Requirements (high flow)		2	25-44		
Operating Pressure	2000 to 3300 PSI				

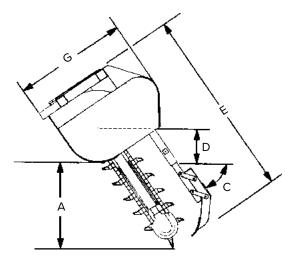
### 655 ROCK TRENCHER

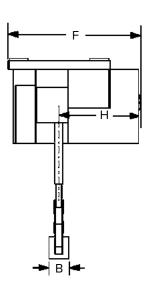
When the job requires trenching through asphalt, frozen ground, fracturable rock, or extremely compacted soils, the Bradco 655 Rock Trencher will handle the conditions with ease.

- Mount to skid-steer loaders
- Does not require a dedicated power unit
- Heavy duty crumber & safety bar
- High flow
- Tooth every station rock chain
- 2" pitch, 43,000 lb. anti-back flex chain for maximum performance and life
- Double standard chain for tooth pattern versatility
- Heavy duty chain reduction drive system amplifies torque to cutting chain
- High torque hydraulic motor for maximum digging power
- Low profile dirt shield for better operator visibility
- Built-in skid shoe to provide positive depth control for auger
- Pivoting crumber shoe to assist with loose soil removal
- 1 year limited warranty

SPECIFICATIONS	30" BOOM	36" BOOM
A. Trench depth with auger at 65° digging angle	30"	36"
B. Chain widths	8"	6"
C. Recommended trenching angle	65°	65°
D. Headshaft height (auger touching ground)	11.25"	11.25"
E. Length (overall)	58"	64"
F. Width (overall)	43"	43"
G. Height (overall)	37"	37"
H. Spoil discharge reach	27"	27"
Hydraulic Motor	35 cu. in. displacement	35 cu. in. displacement
HYDRAULIC SYSTEM		
GPM requirements	min 22 / max 40	min 22 / max 40
Max operating pressure psi	3500	3500



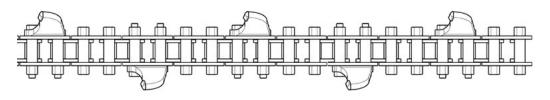




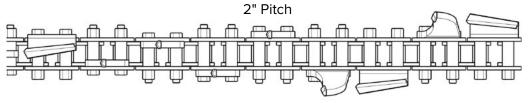
### **CHAIN OPTIONS**

#### **TRENCHER CHAIN & TEETH ASSEMBLIES**

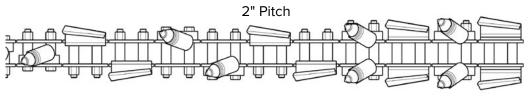
#### Full Shark Tooth Chain (100% shark teeth)



70/30 Combination Chain (aggressive shark style/cup teeth)



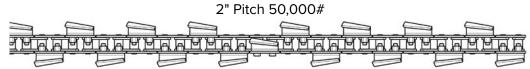
50/50 Rock & Frost Chain



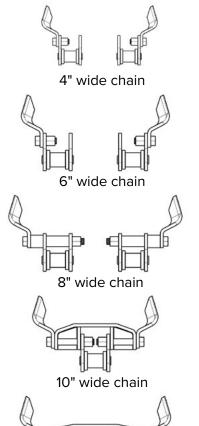
Tooth Every Other Station (TEOS)



Tooth Every Station (TES)



#### **CHAIN WIDTHS**



12" wide chain

www.paladinattachments.com // 833.723.1843 // Trenchers



